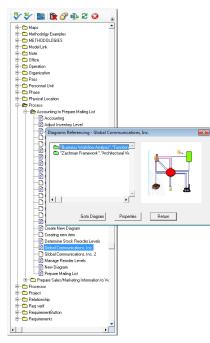
## Future Tech Systems, Inc

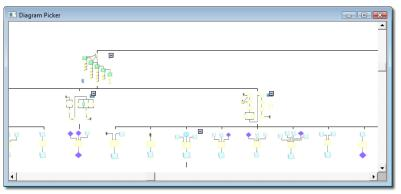
www.future-tech.com



**Envision** makes finding the information you want quick and easy with features like the *Data browser*, *Matrix Analysis*, *Diagram Tree*, and a user interface with unlimited concurrent views.



**Above:** Data Browser and Diagram Reference dialog box showing all occurrences of Customer Order



Above: Diagram Picker

## Data Browser

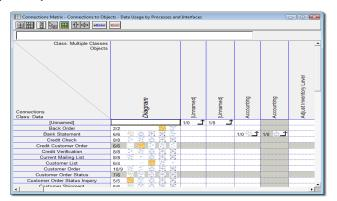
- √ View all repository items in a structured directory tree.
- √ View all references of an item throughout the project.
- √ Make changes to items
- Drag and Drop items directly from the Data Browser onto diagrams.

## Diagram Picker

- √ View diagram thumbnails in their appropriate hierarchy.
- √ Double click on a thumbnail to open a diagrams in a separate window
- √ Jump between diagrams or view them concurrently in multiple windows.

## **Matrix Analysis**

- √ Define custom Item/Attributes, Connections or Relational Matrices
- √ Use Item/Attributes matrices to do quick data analysis and entry
- $\sqrt{\phantom{a}}$  Connections matrices (right) show the flow of data between objects or connectors
- √ Relational matrices define any type of traditional (CRUD) or custom relationships between repository items.



Above: Connections Matrix generated by Envision

Tired of shuffling endless sheets of printed diagrams, graphs and spreadsheets looking for the right information?